



SUBJECTS TO CITIZENS: FROM SAFE MOTHERHOOD TO SAFE WOMANHOOD



Poonam Thapa PhD (Evaluation, SRHR and GESI)



"WHY DID THESE TWO WOMEN HAVE TO DIE?"

No Safe Motherhood Initiative

+

No Safe Womanhood Initiative



DEFINITION

Safe Motherhood

A series of initiatives, practices, protocols and service delivery guidelines designed to ensure that women receive high quality gynecological, family planning, prenatal, delivery and postpartum care, in order to achieve optimal health for mother, foetus and infant during pregnancy, child birth and post partum.



Definition


Safe Womanhood:

Eliminating or reducing the effects of critical <u>legal</u>, <u>economic</u> and <u>social risks</u> on the <u>health</u>, welfare and well being of a woman during her entire life cycle. They are a set of experiences assigned to women by history, society, culture and politics which vary across time and space that have to be redressed in favour of women (by women most of the time).

OVERARCHING - RIGHTS FRAMEWORK AND PROGRAMME APPROACH:

- Right to life
- Right to health including SRH
- Right to privacy, liberty and security including right to be free from inhuman or degrading treatment
- Right to be free from discrimination on the basis of race, caste, ethnicity and gender
- Right to Equal Protection of the laws
- Right to reproductive freedom
- Rights relating to pregnancy and childbirth







MILESTONES IN WOMEN'S LEGAL, HEALTH AND SOCIAL DEVELOPMENT



- •Convention to Eliminate all Forms of Discrimination against women, NYC (1979)
- Safe Motherhood Conference and Initiative, Nairobi (1987)
- •ICPD Declaration and Platform for Action, Cairo (1994)
- Beijing Declaration and Platform for Action on Wome and Development(1995)
- Millennium Development Goals 2000-15
- •The World Social Forum, Brazil (2001)
- •Sustainable Development Goals (2016-2030)?




HDI 2013: Peace Dividend?

Table A: Nepal's HDI trends based on consistent time series data, new component indicators and new methodology

	Life expectancy at birth	Expected years of schooling	Mean years of schooling	GNI per capita (2005 PPP\$)	HDI value
1980	48.2	4.5	0.6	0,566	0.234
1985	51.1	5.5	1.2	0,633	0.285
1990	54	7.4	2	06,33	0.285
1995	57.5	8	2.2	0,811	0.37
2000	61.6	8.8	2.4	0,960	0.421
2005	65.6	8.9	2.7	0,960	0.429
2010	68.5	8.9	3.2	1,090	0.458
1011	68.8	8.9	302	1,137	0.463
2012	69.1	8.9	3.2	1,137	0.463

Table D: Nepal's GII for 2012 relative to selected countries and groups

	GII Value	GII Rank	Maternal Mortality Ratio	Adolescent Fertility rate	Female seats in parlimement (%)	Population with at least secondary education (%)		Labour force participatation rate(%)	
						Female	Male	Female	Male
Nepal	0.485	102	170	86.2	33.2	17.9	39.9	80.4	87.6
Srilanka	0.402	75	35	22.1	5.8	72.6	75.5	34.7	76.3
Afghanistan	0.712	147	460	99.6	27.6	5.8	34	15.7	80.3
South Asia	0.568	_	203	66.9	18.5	18.3	49.7	31.3	81
Low HDI	0.578	_	405	86	19.2	18	32	56.4	79.9



EDUCATION + GAINFUL EMPLOYMENT = EMPOWERMENT = GOOD HEALTH AND WELL BEING

NEPAL'S STORY: IMPROVING MATERNAL HEALTH

CHANGES IN HOUSEHOLD BEHAVIOUR

Pasting Incomes Extreme poverty

(\$1.25/day) fell from 68% of the population in 1996 to 26% in 2011

1996

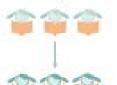
68% 2011 25%

GIRLS' EDUCATION

Women with secondaryschool education or higher increased

48%

In the last 5 years



WOMEN'S EMPOWERMENT

Women had an average of

2.6

children in 2011, reduced from almost six in the early 1980s



GOVERNMENT PRIORITISATION



SUSTAINED POLICY FOCUS

Driven by committed technocrats, well-organised civil society, improved data and international attention

INCREASED EXPENDITURE

Doubling of health expenditure per capita between 1995 and 2010, 40% of which was aid







COOPERATION

Close work with international donors and INGOs to increase resources and capacity

FOCUSING ON DEMAND

Abolishing user fees and providing cash Incertives has improved access for the poorest



LARGE SCALE REDUCTION IN MATERNAL MORTALITY

DESPITE DIFFICULT TERRAIN, CONFLICT AND POLITICAL UPHEAVAL, NEPAL HAS - ACCORDING TO MOST ESTIMATES - REDUCED ITS MATERNAL MORTALITY RATIO BY OVER 50% SINCE THE EARLY 1990s



BETTER ACCESS IN REMOTE AREAS




COMMUNITY HEALTH

VOLUNTEERS Addition of akmost

50,000

ternale community health volunteers



DRUGS AND PHARMACIES

Expanding pharmacles in rural areas, enabling mothers to treat liness and increasing access to family planning



HEALTH FACILITIES

Increased number of health posts

1991

POINT CONTROL OF THE POINT CON

角角角角 角角角角 1,204

ANTENATAL VISITS

Over

50%

of expectant mothers seek the recommended four antenatal visits, a tivefold increase over 15 years



ROADS AND BRIDGES

The road network expanded by

33%

between 1999 and 2008 enabling mothers in remote villages to reach help

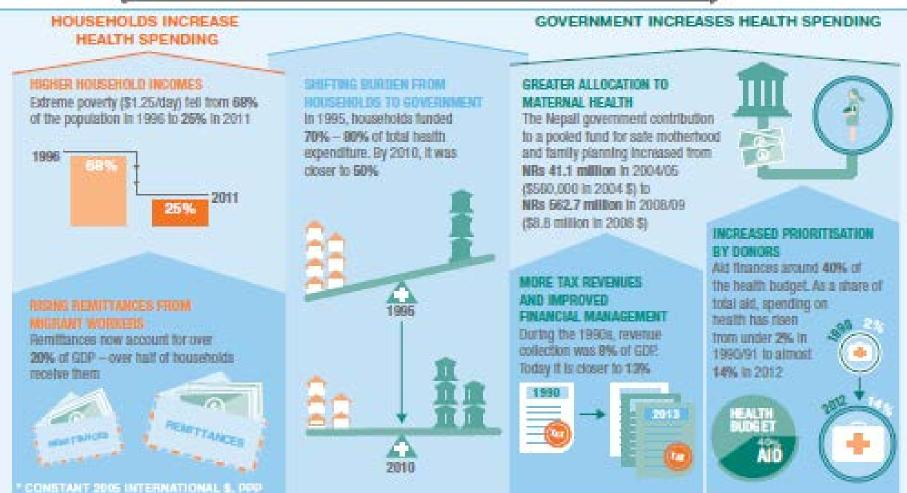


FINANCING BETTER MATERNAL HEALTH IN NEPAL



PER PERSON INCREASED FROM \$34 IN 1995 TO \$68 IN 2011*





MMR in Nepal and regional comparators

Year	Nepal	India	Bangladesh	Srilanka	Bhutan
1990	770	600	800	85	85
	[430-1400]	[390–920]	[450–1400]	[59 –1 20]	[59–120]
1995	550	480	560	74	670
	[310–990]	[320–730]	[320–1000]	[52–110]	[340–1200]
2000	360	390	400	58	430
	[210–640]	[260–600]	[230–720]	[40–81]	[220–790]
2005	250	280	280	44	270
	[140–430]	[190–420]	[190–420]	[31–62]	[140–490]
2010	170	200	240	35	180
	[100–290]	[140–310]	[140–410]	[25–49]	[95–320]
Total change	78%	66%	70%	58.8%	82%
(annual change)	(3.9%)	(3.3%)	(3.5%)	(2.9%)	(4.1%)

Source: MMEIG MMR = deaths per 100,000 live births



POWER

Powerlessness of women in my professional experience is a serious health hazard. Women have to fill this prescription themselves and keep a sustainable stock of it and their **self esteem**".

My advice is to take as much as you can get (and where you can get it). There is **no risk** of over dosage, and there are no (real) side effects.



SAFE WOMANHOOD: THE REAL PEACE DIVIDEND

- •National Safe Motherhood and new born plan 2006-2017
- National policy on SBA 2006,
- •NHSP 1 and II (2006-10-15)
- Adolescent Health (ASRH) strategy (1997), programme 2006-
- The Nepal Demographic Health Survey (NDHS) 2006 and 2011
- Gender Responsive Budgeting 2007/8
- •FCHV Programme Strategy (2003/4) and Fund establishment (2009/10)
- Aama Programme (2005) Safe Delivery Incentives Programme 2009(SDIP).
- Policy on quality assurance in health care 2010
- Health sector gender equality and social inclusion strategy 2010
- One Stop Crisis Centres, part of GBV Strategy 2010-15
- •RH research policy brief 2011
- The Service Tracking Survey (STS) 2011
- •The Benefit Incidence Analysis, 2012
- •The Multi Stakeholder Nutrition Plan (MSNP) and the Strategy for Maternal Under-Nutrition (draft 2012) and its training manual 2012/2013
- National Health Policy 2014
- National blood transfusion policy 2014



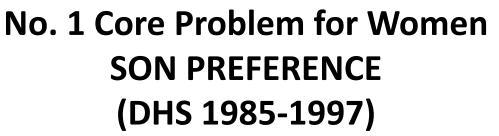
What did Dilmaya and my Sister have in common?

No.1 Root Cause of Health Risk to Women Discriminatory Laws in Nepal

"Nepal still had 96 discriminatory provisions and 92 schedules in various acts and provisions, including the (interim) Constitution itself, which has discriminatory provisions (against women) and which provides various rights and responsibilities only to men which (directly) indirectly encourages son preferences.

Substantive discrimination exists in the field of nationality, marriage and family relations, (gender based violence), sexual offence and property rights."







Extreme Preference for Sons: India, Bangladesh,
Nepal and Egypt
Pure Preference for Sons: India and Nepal

2012: SON PREFERENCE ATTITUDE IN NEPAL

High: 69%

Moderate: 27%

There is significant association between men's son preference and their gender equitable attitudes (GEM scale) and men's control (or power) over their wives (relationship control index) in Nepal.

WOMEN'S EXPERIENCE OF DIFFERENT FORMS OF VIOLENCE

- Physical or sexual violence: 26%
- Physical violence only: 14%
- Sexual violence only: 5%
- Physical and sexual violence: 8%

The percentage of women who have ever experienced violence increases with age and this pattern is consistent for most forms of violence across the wealth quintile and caste/ethnicity.

- Violence during pregnancy: 6%
 - Divorced, separated or widowed: 10%
 - Married -Rural areas: 7%
 - Married -Urban areas: 4%
 - Married -Terai: 9%
 - Married Ecological zones Mountain Hill: 4-5%





Early / Child Marriage

- •Among women age 25-49, 55 % were married by age 18 and 74% by age 20. The median age of first marriage for a woman is 17.5 and for a man it is 21.6
- •The proportion of women married by age 15 declines from 24 % among those aged 25-49 to 5% among those age 15-19 indicating clear evidence of rising age at first marriage
- 47% and 28% of married women who had **forced first sexual initiation** are <15 years and 15-19 years respectively. It's 16% for women who married at 25-29 years.

Teenage Pregnancy



At a time when UNFPA released its **annual World Population Report 2013**, the girl, 17, living in Slum of Bagmati gave birth to a child.

"About 1 in 5 girls aged 15 to 19 in Nepal are mothers or pregnant. Yet the vast majority doesn't use contraceptives (86% of married adolescents aged 15-19) and have the highest unmet need for family planning (about 42%, highest in South Asia). Hence the risks of a child giving birth to a child are very high".

Chaupadi and the Practice of Nachhuni and Chokhauney



- First time Chaupadi 4% in Far West region of Nepal (shed far from house)
- First time Nachuni 37% (dark room/separate room)

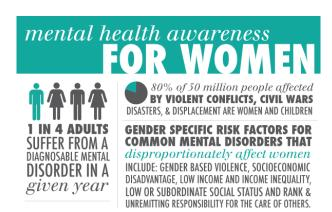
On monthly basis:

- Avoid offering/prayers 39%
- Stay away from kitchen 30%
- Avoid physical contact 13%
- Sleep in Chaupadi hut 1.4%
- Avoid touching plants 9%
- Sleep in separate room 8%



Sex Selective Abortion

About 11 percent of Nepali women residing in the border areas visited India for sex selective abortion.



Alarm Bells: Mental Health

- 262 suicide cases were registered in Kathmandu alone.
- Of the 348 cases of suicide recorded in 2010-11, 154 (44 percent) were from the age group of 15-29 while 29 percent were from the age group 30-44.
- 78 % of suicide cases are due to psychological or mental trauma



Ageing

- The elderly account for 7% of the population in Nepal, 6 out of 10 are in their 60s.
- More men than women are alive in the category 60-75 years, after which male mortality exceeds that of women.
- •Since 1962 provision of programmes in the public sector none of which are operating at optimal level.
- •Family models are changing rapidly due to modernisation and migration affecting the elderly especially women.
- National Ageing Survey 2014

Safer Womanhood: Life Cycle Approach to Empowerment

Overall Context for Health Policy

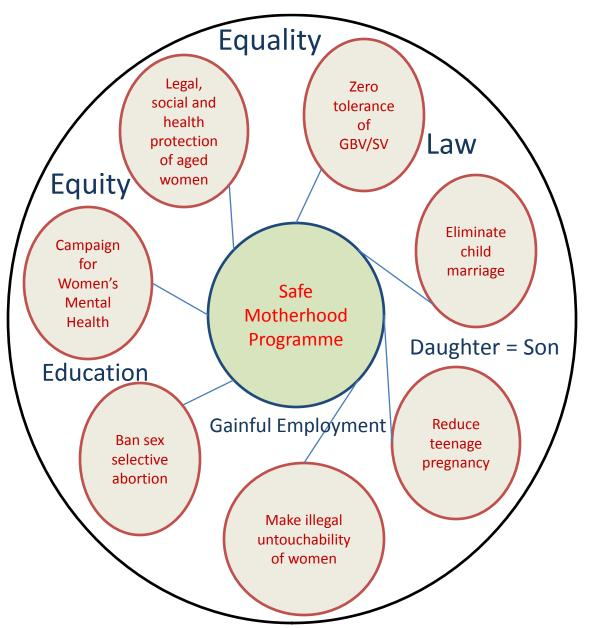
- Expanding health system = financial pressure = attempts by government to ration health care.
- Growing recognition fact: Spending on health care alone does not necessarily improve population health outcomes.
- The focus on life cycle approach in prevention programmes will lead to more widespread interest in the various community models based women centred interventions.
- No choice but to further strengthen multi-sectoral, interinstitutional linkages and on the ground partnerships and meaningful involvement in advocacy and activism by NGOs

Potential Contribution of a Safe Womanhood to Safe Motherhood Initiative

Start with Objectives that will:

- Allow Policy makers to address issues of resource allocation in a way that recognises the differential social and health risk facing women.
- Increases understanding of which preventive policies would be generally effective in the population as a whole and which policies have to specifically targeted to minimize women specific social, health and legal risks that affect maternal health.
- Measures to be taken so that women are active in all aspects of health policy, planning, budgeting programming and service delivery: Implement fully HR for Health.

Safe Womanhood



Life Cycle Approach to Empowerment



"What would Nepal be like if, Nepalese women could achieve health as a complete being"?